

The NatWest Series

Follow the NatWest Series on-line...

Welcome to the preview issue of the NatWest Series Newswire. Updated editions will be available after each match. To receive your copy simply visit the ECB website at ecb.co.uk, click on the NatWest logo and follow the prompts. You will then be able to print any or all of the Newswire pages. For scores from the NatWest Series and the NatWest Trophy use the live service provided in partnership with sportinglife.com. Just visit NatWest's website at natwest.com and click on the NatWest series logo to activate the link.

Sunday: 09/07

Contents

Match review: England v Zimbabwe

2

Match preview: England v West Indies

3

One day records

4

Fixtures & regulations

5



ZIMBABWE FLYER PILES ON THE PRESSURE

THE pressure is on in the NatWest Series as England and West Indies clash at Lord's with both looking for their first win of the tournament

Surprise packets Zimbabwe have turned the competition on its head with opening victories and it is now left to the two more established nations to spare their blushes by getting off the mark.

Marcus Trescothick's magnificent 79 was not enough to stop England crashing to defeat as gritty Zimbabwe clung on for a well-earned victory- and the action can only get more intense from here.

There are still eight fixtures to go in this finely-

balance series, which, in the best traditions of one-day cricket, promises to go right down to the wire as the three teams go toe-to-toe for glory

From Old Trafford to Edgbaston, Trent Bridge to Lord's, the action will not stop until one of the nations are able to call themselves the champions

So far we have seen a breathtaking array of skill and athleticism at the crease and in the field, with colour, noise and legions of fans watching on with hearts in mouths from the stands. It's not quite yet win-or-bust as two old foes square up, but defeat would make qualification for the glittering Lord's finale so much more difficult.

Alec Stewart has all the experience in the world, but with two of his key men sitting on the sidelines, will it be enough to overcome the frightening pace attack and fearless batting of a West Indies side itching to make up for their heartbreak in the second Test on this same ground?

Table							
Name	Р	w	L	Т	Pts		
Zimbabwe	2	2	0	0	4		
England	1	0	1	0	0		
West Indies	1	0	1	0	0		







England v Zimbabwe

Squad

- 1 Nick Knight 2 Andy Caddick
- 3 Nasser Hussain (c)
- 4 Alec Stewart (w)
- 5 Mark Ealham
- 6 Craig White
- 7 Graeme Hick
- 8 Darren Gough
- 9 Graham Thorpe 10 Robert Croft
- 11 Andy Flintoff
- 13 Alan Mullally
- 21 Vikram Solanki
- 23 Marcus
- Trescothick
- 25 Matthew Maynard 79 Paul Franks

Quotes

Alec Stewart

Acting England captain Alec Stewart admitted his side's batting cost them against Zimbabwe

"From a batting point of view, it was a very thick performance. We know to post a big total we have to have two big partnerships, we had one and after that we threw our wickets away "We didn't go about it in the right manner. I thought Zimbabwe showed us how to bat by the way they chased that total.

"We've seen them bowl them before, and we've had a platform of 136 for one and then we were 153 for five and that's not good enough. It was a good wicket and we didn't make the most of it.'

Key Player

Graeme Hick

Silenced his critics with a wonderful half-century as England piled up the runs early in their innings. Hick showed steel and aggression as he almost toyed with Zimbabwe in a glorious period of play.

8th July at The Oval Zimbabwe beat England by 5 wickets

CAPTAIN Andy Flower guided Zimbabwe to a convincing five-wicket victory over England at The Oval to continue his side's impressive start to the NatWest Triangular Series.

Flower hit a disciplined 61 as Zimbabwe reached their victory target of 210 with 10 balls to spare, having opened the tournament with an equally emphatic six-wicket victory over West Indies at Bristol on Thursday.

He helped rescue his side after they slipped to 35 for three chasing England's disappointing 207, forging a crucial 123-run partnership with Alistair Campbell which laid the foundations for their successful reply.

England had made a promising start to their campaign with debutant Marcus Trescothick sharing a 106-run stand with Graeme Hick off just 117 deliveries which looked to have put them on course for a formidable total, Indeed, Trescothick's knock was the 19th-highest debut score in one-day international history.

But once Trescothick was caught on the squareleg boundary for an impressive 79 the seventh-highest score by an England player on his one-day international debut England lost nine wickets for 71 in 22.1 overs and added only 57 in the final 18 overs.

Grant Flower, one of Zimbabwe's many highlyeffective back-up bowlers, helped himself to three gift wickets for a cost of nine in the last desperate slog to pick up some of the missing runs.

England's disappointing display - coming just a week after their dramatic Test win over West Indies across London at Lord's - showed the other side of their character and looked all the worse because Zimbabwe were without their four leading strike bowlers Henry Olonga, Heath Streak, Pommie Mbangwa and Mluleki Nkala all absent through injury.

Sauad

1 Andy Flower (c) (wk) 2 Guy Whittall 4 Neil Johnson 5 Murray Goodwin 6 Grant Flower 7 Craig Wishart 8 Stuart Carlisle 9 Heath Streak (vc) 11 Dirk Vilioen 12 Gary Brent 13 Paul Strang 19 Mluleki Nkala 20 Alistair Campbell 26 Mpumelelo Mbangwa 28 Brvan Strang 77 Henry Olonga

Scorecard (England won toss)

FNGI AND

ENCLAND				
Runs	6s	4s	Bls	Min
M E Trescothick c Campbell b P A Strang79	0	7	102	157
*†A J Stewart Ibw b Johnson12	0	1	23	27
G A Hick c G W Flower b P A Strang50	1	4	58	113
M P Maynard b P A Strang3	0	0	9	39
G P Thorpe c & b Viljoen12	0	0	24	34
A Flintoff c Whittall b B C Strang2	0	0	3	1
M A Ealham c Whittall b G W Flower32	0	1	56	52
R D B Croft c Whittall b Viljoen5	0	0	13	9
A R Caddick b G W Flower2	0	0	4	3
D Gough not out3	0	0	7	9
A D Mullally c Whittall b G W Flower0	0	0	- 1	1
Extras (lb2 w5)7				
Total (for 10, 50 overs)207				

Fall: 1-30, 2-136, 3-150, 4-150, 5-153, 6-183, 7-191, 8-197, 9-206. Bowling: N C Johnson 8-1-25-1, B C Strang 10-1-39-1, G B Brent 7-0-42-0, D P Viljoen 10-0-45-2, P A Strang 10-0-36-3, G J Whittall 2-0-9-0, G W Flower 3-0-9-3

ZIMBABWE

	Runs	6s	4s	Bls	Min
N C Johnson c Maynard b Caddick	0	0	0	3	2
C B Wishart Ibw b Caddick	2	0	0	13	19
M W Goodwin Ibw b Ealham	11	0	0	26	56
A D R Campbell Ibw b Croft	80	0	8	136	159
*†A Flower b Mullally	61	0	3	88	154
G W Flower not out	33	1	3	29	36
G J Whittall not out	4	0	-1	-1	0
Extras (b4 lb5 w4 nb6)	19				
Total (for 5, 48.2 overs)	210				

Fall: 1-0, 2-9, 3-35, 4-158, 5-206. Did Not Bat: D P Vilioen, P A Strang, B C Strang, G B Brent.

Bowling: A R Caddick 10-2-27-2, D Gough 10-0-47-0, M A Ealham 10-0-44-1, A D Mullally 9.2-2-33-1, R D B Croft 5-0-30-1, A Flintoff 4-0-20-

Umpires: K E Palmer and D R Shepherd

Quotes

Andy Flower

Zimbabwe captain Andy Flower pointed to his bowlers as the reason for his side's success.

He said: "The slower bowlers did the job. We've played some reasonable cricket since the Lord's Test defeat. "That was huge shock, it was our worst performance since being given Test status.

"There's still a long way to go to the final, I'm not thinking of it yet, there's a lot of cricket to play. We aren't used to starting one-day tourna-


ments off with two wins. "I'd like to keep our feet firmly on the floor and keep doing certain things right."

Man of the Match

Alistair Campbell

Runs: 80.

Campbell's magnificent 80 was the catalyst for 7imbabwe's victory before he was trapped lbw by Croft. As well as his display with the bat, he caught Trescothick when he was threatening to take the visitors to the cleaners. A glorious display from a man who had no peers on the day.

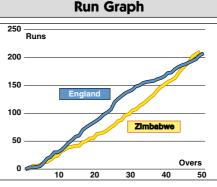


Campbell celebrates his 50

Best England innings



M Trescothick 79, off 102 balls



Key Player Paul Strang

Grabbed the valuable wickets of Hick and Trescothick to stem the flow of England scoring - also claim-

ing the scalp of Matthew Maynard. Bowled a tight and consistent line as he restricted England to 36 runs from his ten overs, and his three wickets went a long way to sealing the hosts' fate.





England West Indies

Player to watch

Marcus Trescothick Profile: A revelation on his senior England debut as he hammered 79 off 102 balls against Zimbabwe, the gangly Trescothick will be looking for another nerveless performance against the West Indies Called into the squad in place of the injured Nick Knight, the Somerset ace looked as though he had been playing at this level for years as he swept the Zimbabweans all over the Oval in a glittering display. Long considered one of the most able players on the county scene, it looks as though the 24-yearold could at last be about to prove his immense potential on the big stage

The Pitch

The most famous trait of the surface at Lord's is the slope which runs from the Grandstand side to the Tavern side of the ground. The drop in height across the pitch has been measured at seven feet and has aided many a ball on its way to the Tavern boundary.

9th July at Lord's

ENGLAND return to Lord's and another showdown with the West Indies in the NatWest Series with veteran Alec Stewart still on a high after the dramatic events of the last Test match.

Stewart, who played in his 126th one-day international in the defeat against Zimbabwe, has not donned the blue colours since the World Cup another reason why he is itching to bring about a repeat of last weekend's two-wicket victory which ranks as one of England's finest performances in years.

He said: "The Lord's win has affected the public. When I've taken the kids to school, all the teachers and parents have been stopping me and want to talk about the cricket.

"I think it's given everybody a lift, the players and the public, and hopefully we'll see that continue throughout this tournament."

Nasser Hussain and Nick Knight are out of the latest ding-dong battle between the two nations given extra spice after both sides went down to Zimbabwe in their opening games - despite making progress with their finger injuries.

Both will net for the first time next week ahead England's day-night international against Zimbabwe at Old Trafford.

PA' WEATHERCENTRE

It will be more like October than early July with lots of cloud, show ers and disappointing temperatures. The worst of the rain will be in the morning and early afternoon. Moderate and blustery south-west winds. Max temp 15-17C (59-63F).

Head to Head

1st April 1998

Bridgetown: West Indies beat England by 1 wicket England 266 (50 overs) (N.V.Knight 90, P.V.Simmons 3-46); West Indies 267 for 9 (49.5 overs) (S.C.Williams 68, C.L.Hooper 66, M.V.Fleming 3-41)

4th April 1998

Name

N.V.Knight

R.D.B.Croft

G.P.Thorpe

M.A.Ealham

A.J.Stewart

N.Hussain

D.Gough

M.P.Maynard

A.R.Caddick

G.A.Hick

Arnos Vale: West Indies beat England by 5 wickets England 209 for 8 (50 overs): West Indies 213 for 5 (48.1 overs) (C.L.Hooper 50)

M

19 19 2

7

22 20

3 3

2

Runs

329

37

582

192

163

473

41

59

19

20

Arnos Vale

0

3

5th April 1998

Arnos Vale: West Indies beat England by 4 wickets England 149 (48.5 overs) (M.Dillon 3-32, N.A.M.McLean 3-44); West Indies 150 for 6 (37.4 overs) (C.B.Lambert 52, B.C.Lara 51)

8th April 1998

Port of Spain: West Indies beat England by 57 runs West Indies 302 for 5 (50 overs) (C.B.Lambert 119 B.C.Lara 93); England 245 (45.5 overs) (N.V.Knight 65, M.R.Ramprakash 51)

Batting Averages NO Runs HS Avge Avge 47.00 122 S.L.Campbell 2 2 0 100 80 50.00 133 37.00 S.Chanderpaul 3 0 100 76 33.33 86* 0 110 32.70 34.23 B.C.Lara 17 17 556 66* 32.00 J.C.Adams 8 183 52* 26.14 8 1 45 27.16 C.E.L.Ambrose 18 11 98 23 14.00 74 24.89 F.A.Rose 4 38 24 29* 12.66 14 3 16 20.50 C.A.Walsh 31 8 66 11.00 33 28* 223 R.D.Jacobs 14.75 N.A.M.McLean 203 M.Dillon

Bowling Averages													
Name	0	M	R	w	Avge	Best	Name	0	M	R	w	Avge	Best
D.Gough	32	1	123	5	24.60	2-30	B.C.Lara	3	0	17	2	8.50	2-5
M.A.Ealham	52	2	221	6	36.83	2-37	S.Chanderpaul	5	0	23	1	23.00	1-23
R.D.B.Croft	67	6	255	5	51.00	2-41	N.A.M.McLean	17	1	77	3	25.66	3-44
G.A.Hick	19	0	118	2	59.00	2-32	M.Dillon	31.5	0	147	5	29.40	3-32
A.R.Caddick	20	2	126	2	63.00	1-60	C.E.L.Ambrose	160	19	572	14	40.85	4-18
							C.A.Walsh	269	14	1137	25	45.48	3-28
							F.A.Rose	34	0	155	3	51.66	1-36

1980/81

1980/81

Player to watch

Jimmy Adams Profile: Despite being in the veteran stage of his career, skipper Adams is still the man who holds the West Indies together. Leading by example, the 32-year-old is charged with the task of bringing the best out of the unpredictable Brian Lara, and so far the signs are that he has done just that. Adams came in last in the first NatWest Series game with Zimbabwe, scoring just two runs before the curtains fell on the innings. Quiet and intelligent, he is slowly turning around the decline in the most famous cricketing nation on earth, as well as keeping the fire burn-

The Ground

ing on his own career.

Lord's is, without doubt, the most impressive cricketing venue in this country boasting a unique atmosphere unrivalled throughout the world. The latest addition to the Lord's experience is the new Media Centre. which has been likened to a spaceship, and dominates the sky-line at the Nursery End.

England Against West Indies Records

Best	Individ	lual Sco	res		ı	Most hundreds	
G.A.Gooch	129*	Port of	Spain 19	985/86	Player	Hundreds	Matches
M.A.Atherton	127	Lord's		1995	N.H.Fairbrother	1	6
N.V.Knight	122	Bridgeto	own 1	997/98	N.V.Knight	1	7
N.H.Fairbrother	113	Lord's		1991	M.A.Atherton	1	11
Bes	t Inning	gs Bowlii	ng		G.A.Gooch	1	32
G.R.Dilley	4/23	Brisban		986/87 1988	Most fifti	es (including hu	undreds)
G.C.Small	4/31	Edgbas			Player	Fifties	Matches
C.C.Lewis	4/35		Spain 19	993/94	A.J.Lamb	6	26
	ading ru	ın-score			M.A.Atherton	5	11
Player	-	Runs	Match		A.J.Stewart	5	22
G.A.Gooch		881	32			-	
A.J.Lamb		710	26		•	shest Team Tota	
M.A.Atherton		638	11		306 for 5	The Oval	1995
G.A.Hick		582	19		293 for 5	Bridgetown	1997/98
A.J.Stewart		473	22		276 for 7	Lord's	1995
lead	ling wid	ket-tak	ors		270 for 4	Old Trafford	1991
Player		ickets	Match	es	Low	est Innings Tot	als
I.T.Botham		31	25		114	Bridgetown	1985/86
I.E. Empley was a		0.5			105	Arnos Valo	1000/01

125

19

25

J.E.Emburey

West Indies Against England Records Best Individual Scores Most hundreds

I.V.A.Richards	189* Old Tr	afford 1984	Player	Hundreds	Matches
I.V.A.Richards	138* Lord's	1979	I.V.A.Richards	3	36
D.L.Haynes	138* Gwalio	or 1989/90	D.L.Haynes	2	35
I.V.A.Richards	119* Scarbo	orough 1976	Most fifti	es (including hu	undreds)
Bes	t Innings Bowl	ing	Player	Fifties	Matches
C.E.H.Croft	6/15 Arnos	Vale 1980/81	I.V.A.Richards	11	36
A.M.E.Roberts	5/22 Adelai	de 1979/80	R.B.Richardson	7	35
J.Garner	5/38 Lord's	1979	C.G.Greenidge	6	30
Lea	ding run-score	ers	D.L.Haynes	6	35
Player	Runs	Matches	B.C.Lara	4	17
I.V.A.Richards	1619	36	Hig	hest Team Tota	ıls
D.L.Haynes	1185	35	313 for 6	Arnos Vale	1993/94
C.G.Greenidge	958	30	302 for 5	Port of Spain	1997/98
Leac	ling wicket-tal	kers	286 for 9	Lord's 1979	
Player	Wickets	Matches	281	The Oval	1995
M.D.Marshall	41	26	277	Bridgetown	1997/98
J.Garner	36	22	Low	est Innings Tota	als
A.M.E.Roberts	27	13	127	Arnos Vale	1980/81
M.A.Holding	27	21	139	Headingley	1988
C.A.Walsh	25	31	141	Bridgetown	1993/94



FIXTURES

Thursday July 6 Zimbabwe bt West Indies by 6 wkts Umpires: Peter Willey and Jeremy Lloyds

Saturday July 8 Zimbabwe bt England by 5wkts

Sunday July 16 West Indies v Zimbabwe

Chester-le-Street

Foster's Oval

Canterbury

Chester-le-Street

Umpires: David Shepherd and Ken Palmer **England v West Indies**

Umpires: John Hampshire and John Holder Tuesday July 18 England v Zimbabwe (D/N)

Umpires: John Hampshire and George Sharp

Lord's

Bristol

Umpires: Mery Kitchen and David Constant

Edgbaston

Umpires: Ray Julian and Ken Palmer Tuesday July 11 West Indies v Zimbabwe

Sunday July 9

Trent Bridge

Thursday July 20 England v West Indies

Saturday July 15 England v West Indies

Umpires: Ray Julian and Barry Dudleston

Umpires: Merv Kitchen and Barrie Leadbeater

Thursday July 13 England v Zimbabwe (D/N)

Saturday July 22 FINAL

Lord's

Old Trafford Umpires: John Holder and George Sharp

Umpires: David Shepherd and Peter Willey

NATWEST SERIES – HOW IT WORKS

O All matches will consists of one innings per side and each innings will be limited to 50 overs. A minimum of 25 overs per team shall constitute a match

O Matches shall be of one day's scheduled duration with the exception of the final, for which a reserve day has been allocated in case of weather interruption

Oln matches without a reserve day there is provision for up to 60 minutes of extra official playing time in day matches and and up to 30 minutes in floodlit matches to make up for time lost.

O Play is scheduled to start at 10.45am with an interval of 45 minutes at 2.15pm and close of play at 6.30pm.

O At floodlit matches play is scheduled to start at 2.30pm with an interval of 45 minutes at 6pm and close of play at 10.15pm.

O Two drinks intervals, each one hour and 10 minutes apart, are permitted for each

O Where play is delayed or interrupted the umpires will reduce the length of the interval between innings. If up to 60 minutes are lost the interval will be reduced to 30 minutes. If between 60 and 120 minutes are lost the interval will be reduced to 20 minutes. If more than 120 minutes are lost the interval will be reduced to 10 minutes

O The innings of the team batting second shall not commence before the scheduled time unless the team batting first has completed its innings at least 30 minutes prior to the scheduled interval. In such circumstances a 10-minute break will occur, the team batting second will commence its innings and the interval will occur as scheduled.

O At the instant of delivery there may be not more than five fieldsmen on the leg side. O For the first 15 overs only two fieldsmen are permitted to be outside the field restriction marking at the instant of delivery. This restriction will be lifted earlier in circumstances where the number of overs is reduced.

O No bowler shall bowl more than 10 overs in an innings. In a delayed or interrupted

match where the overs are reduced no bowler may bowl more than one-fifth of the total overs allowed.

O A no ball will be called for short-pitched bowling. The penalty will be one run plus any runs scored. O Umpires have been instructed to apply a very strict and consistent interpretation in

calling wides. The penalty will be one run plus any runs scored.

Teams will wear coloured clothing and use white balls manufactured by Duke.
 Teams will play each other three times in the group stage and score two points for a

win and one point for a tie or no result.

O If the scores in a match are level the result shall be a tie and no account shall be taken of the number of wickets that have fallen.

O The top two teams in the group will contest the final. In the event of teams finishing

on equal points the right to play in the final will be decided according to: The most wins in the group matches. The team that won the most matches between the tied sides. The team with the higher run rate. The team that has taken the higher number of wickets per balls. In the event that teams are still level they will draw lots.

THE DUCKWORTH/LEWIS SYSTEM

The system is based on what percentage of its resources (overs and wickets) a team have left. With 50 overs left and 10 wickets remaining, a team have 100 per cent of its resources left. The table shows the percentage of resources at other stages in the

The procedure for working out targets is as follows:

1) For each innings: Use the table to calculate the resource percentage lost by the interruption and therefore calculate the resource percentage still available.

2) If team B have less resources available than team A, calculate the ratio of the resources available to both teams. Team B's revised target is obtained by scaling down team A's score by this ratio

3) If team B have more resources available than team A, calculate the amount by which team B's resources exceeds team A's.

Work this out as a percentage of 925 (the average 50-over score in ECB matches and one-day internationals). This gives the extra runs to add to team A's score to give

WICKETS LOST	0	2	5	7 9	1
OVERS LEFT					
50	100	83.8	49.5	26.5	7.6
40	90.3	77.6	48.3	26.4	7.6
30	77.1	68.2	45.7	26.2	7.6
25	68.5	61.8	43.4	25.9	7.6
20	58.9	54.0	40.0	25.2	7.6
10	34.1	32.5	27.5	20.6	7.5

THE UMPIRES

Peter Willey Born: 06/12/1949

Ex-England, Leicestershire and Northamptonshire.

Right Hand bat, off break.

International umpiring record:

First Test: West Indies v New Zealand at Bridgetown, Barbados 1996

Total Tests: 19

First one-day international: England v India at The Oval in 1996

Total one-day internationals: 17

David Shepherd

Born: 27/12/1940 Ex-Gloucestershire.

Right hand bat, right arm medium.

International umpiring record:

First Test: England v Australia at Old

Trafford in 1985
Total Tests: 51

First one-day international: Pakistan v Sri Lanka at Swansea in 1983

Total one-day internationals: 93

Ken Palmer

Born: 22/04/1937 Ex-England and Somerset

Right hand bat, right arm fast-medium.

International umpiring record:

First Test: England v Pakistan at Edgbaston in 1978
Total Tests: 22

First one-day international: England v Australia at The Oval in 1977

Total one-day internationals: 21

Barrie Dudleston Born: 16/07/1945

Ex-Gloucestershire and Leicestershire. Right hand bat and slow left arm. International umpiring record:

First Test: England v West Indies at Edgbaston in 1991. Total Tests: 2

First one-day international: England v Pakistan at Trent Bridge in 1992 Total one-day internationals: 2

John Holder

Born: 19/03/1945 Ex-Hampshire.

Right hand bat, right arm fast-medium.

International umpiring record:
First Test: England v Sri Lanka at Lord's in

1988

Total Tests: 10

First one-day international: England v Sri Lanka at The Oval in 1988

Total one-day internationals: 14

George Sharp Born: 12/03/1950

Ex-Northamptonshire.
Right hand bat, left arm medium.

International umpiring record: First Test: England v India at Trent Bridge

Total Tests: 11

First one-day international: India v Sri Lanka at Singapore in 1995/96 Total one-day internationals: 17

Born: 23/08/1936

Born: 23/08/1936 Ex-Leicestershire. Right hand bat, wicket-keeper. International umpiring record: First one-day international: England v India at The Oval in 1996

Total one-day internationals: 3

John Hampshire Born: 10/02/1941 Ex-England, Dertoyshire and Yorkshire. Right Hand Bat International umpiring record: First Test: England v Australia at Old

Trafford in 1989

Total Tests: 12
First one-day international: England v
Australia at Trent Bridge in 1989

Total one-day internationals: 12

Fx-Yorkshire. Right hand bat, right arm medium.

International umpiring record:

First one-day international: India v West Indies at Old Trafford in 1983

Total one-day internationals: 4

Merv Kitchen Born: 01/08/1940

Ex-Somerset.
Left hand bat, right arm medium.
International umpiring record:

First Test: England v New Zealand at Lord

Total Tests: 20
First one-day international: Australia v Zimbabwe at Trent Bridge in 1983

Total one-day internationals: 25

David Constant Born: 09/11/1941

Ex-Leicestershire and Kent. Right hand bat, slow left arm. International umpiring record: First Test: England v Pakistan at Lord's in

Total Tests + 36

First one-day international: England v Australia at Edgbaston in 1972 Total one-day internationals: 31

Jeremy Lloyds Born: 17/11/1954 Ex-Somerset and Gloucestershire.

Left hand bat, off break Total one-day internationals: 1

MATCH REFEREE

Ranjan S Madugalle

Born: 22/4/59

Right hand bat, off-break


International refereeing record:

First Test: Pakistan v Zimbabwe at Karachi, 1993.

Total Tests: 26

First one-day international: Pakistan v

Zimbabwe at Karachi, 1993. Total one-day internationals: 82.



OVERALL ONE DAY INTERNATIONAL RECORDS

Pakistan v India Chennai West Indies v England Old Traffi

Saeed Anwar	194	Pakistan v India	Chennai	1996/97
I.V.A.Richards	189*	West Indies v England	Old Trafford	1984
G.Kirsten	188*	South Africa v UAE	Rawalpindi	1995/96
S.R.Tendulkar	186*	India v New Zealand	Hyderabad	1999/00
S.C.Ganguly	183	India v Sri Lanka	Taunton	1999
I.V.A.Richards	181	West Indies v Sri Lanka	Karachi	1987/88
Kapil Dev	175*	India v Zimbabwe	Tunbridge We	lls 1983
G.M.Turner	171*	N Zealand v East Africa	Edgbaston	1975
D.J.Callaghan	169*	South Africa v N Zealand	Centurion	1994/95
B.C.Lara	169	West Indies v Sri Lanka	Sharjah	1995/96

Best Innings Bowling

Aaqib Javed	7/37	Pakistan v India	Sharjah	1991/92
W.W.Davis	7/51	West Indies v Australia	Headingley	1983
A.Kumble	6/12	India v West Indies	Calcutta	1993/94
G.J.Gilmour	6/14	Australia v England	Headingley	1975
Imran Khan	6/14	Pakistan v India	Sharjah	1984/85
C.E.H.Croft	6/15	West Indies v England	Arnos Vale	1980/81
Azhar Mahmood	6/18	Pakistan v West Indies	Sharjah	1999/00
H.K.Olonga	6/19	Zimbabwe v England	Cape Town	1999/00
B.C.Strang	6/20	Zimbabwe v Bangladesh	Nairobi	1997/98
A.A.Donald	6/23	South Africa v Kenya	Nairobi	1996/97

Highest Team Totals

398 for 5	Sri Lanka v Kenya	Kandy	1995/96
376 for 2	India v New Zealand	Hyderabad	1999/00
373 for 6	India v Sri Lanka	Taunton	1999
371 for 9	Pakistan v Sri Lanka	Nairobi	1996/97
363 for 7	England v Pakistan	Trent Bridge	1992
360 for 4	West Indies v Sri Lanka	Karachi	1987/88
349 for 6	Australia v New Zealand	Christchurch	1999/00
349 for 9	Sri Lanka v Pakistan	Singapore	1995/96
349 for 9	New Zealand v India	Rajkot	1999/00
348 for 8	New Zealand v India	Nagpur	1995/96

Lowest Team Totals

Pakistan v West Indies	Cape Town	1992/93
Canada v England	Old Trafford	1979
Sri Lanka v West Indies	Sharjah	1986/87
India v Australia	Sydney	1980/81
New Zealand v Pakistan	Sharjah	1985/86
Scotland v West Indies	Leicester	1999
South Africa v Australia	Sydney	1993/94
Australia v England	Edgbaston	1977
Australia v New Zealand	Adelaide	1985/86
Pakistan v West Indies	Brisbane	1992/93
	Canada v England Sri Lanka v West Indies India v Australia New Zealand v Pakistan Scotland v West Indies South Africa v Australia Australia v England Australia v New Zealand	Canada v England Old Trafford Sri Lanka v West Indies Sharjah India v Australia Sydney New Zealand v Pakistan Scotland v West Indies Leicester South Africa v Australia Sydney Australia v England Edgbaston Australia v New Zealand Adelaide

Leading Matches

Player	Matches
M.Azharuddin (India)	334
Wasim Akram (Pakistan)	306
S.R.Waugh (Australia)	295
Salim Malik (Pakistan)	283
A.R.Border (Australia)	273
A.Ranatunga (Sri Lanka)	269
P.A.de Silva (Sri Lanka)	268
S.R.Tendulkar (India)	249
Ijaz Ahmed (Pakistan)	245
D.L.Haynes (W Indies)	238

Leading Runscorers

7 334 2 249 3 238
000
3 238
268
2 217
269
233
2 225
203
283

Leading Wicket-takers

Player	Wickets	Mtchs
Wasim Akram (Pakistan)	427	306
Waqar Younis (Pakistan)	309	193
A.Kumble (India)	267	203
Kapil Dev (India)	253	225
J.Srinath (India)	252	187
S.K.Warne (Australia)	228	146
Saqlain Mushtaq (Pakista	n) 227	124
C.A.Walsh (W Indies)	227	205
C.Ambrose (W Indies)	225	176
A.A.Donald (South Africa) 206	121

Leading 5 Wicket Hauls

Player	5 wkts	Mtchs
Waqar Younis (Pakistan)	10	193
L.Klusener (South Africa)	6	86
R.J.Hadlee (New Zealand)	5	115
Saqlain Mushtaq (Pakistan)	5	124
Wasim Akram (Pakistan)	5	306
G.D.McGrath (Australia)	4	118
Aaqib Javed (Pakistan)	4	163
C.E.L.Ambrose (W Indies)	4	176
Azhar Mahmood (Pakistan)	3	88
I Garner (\Y/ Indies)	2	00

Leading Duck-makers

Player	Ducks	Mtchs
Wasim Akram (Pakistan)	23	306
R.Kaluwitharana (Sri Lanka	1) 19	139
Salim Malik (Pakistan)	19	283
A.Ranatunga (Sri Lanka)	18	269
C.J.McDermott (Australia)	15	138
Rameez Raja (Pakistan)	15	198
R.S.Mahanama (Sri Lanka)	15	213
S.R.Waugh (Australia)	15	295
P.V.Simmons (West Indies)	14	143
J.Srinath (India)	14	187

Most Hundreds

Player	Hundreds	Mtchs
S.R.Tendulkar (India)	25	249
Saeed Anwar (Pakistan)	17	203
D.L.Haynes (W Indies)	17	238
M.E.Waugh (Australia)	14	217
S.C.Ganguly (India)	13	145
B.C.Lara (W Indies)	13	168
C.G.Greenidge (W Indie	s) 11	128
I.V.A.Richards (W Indies) 11	187
P.A.de Silva (Sri Lanka)	11	268
Ijaz Ahmed (Pakistan)	10	245

Most Fifties (including hundreds)

Player	Fifties	Matches
M.Azharuddin (India)	58	334
D.L.Haynes (W Indies)	57	238
P.A.de Silva (Sri Lanka)	57	268
Inzamam-ul-Haq (Pakistan) 53	225
Javed Miandad (Pakistan)	50	233
A.Ranatunga (Sri Lanka)	49	269
M.E.Waugh (Australia)	47	217
S.R.Tendulkar (India)	47	249
Salim Malik (Pakistan)	47	283
D.M.Jones (Australia)	46	164

Leading Catches (ex Wkt-Keepers)

Player	Catches	Mtchs
M.Azharuddin (India)	156	334
A.R.Border (Australia)	127	273
R.S.Mahanama (Sri Lanka)	109	213
S.R.Waugh (Australia)	103	295
I.V.A.Richards (W Indies)	101	187
M.E.Waugh (Australia)	91	217
Ijaz Ahmed (Pakistan)	90	245
C.L.Hooper (W Indies)	87	182
P.A.de Silva (Sri Lanka)	85	268
S.R.Tendulkar (India)	84	249

Leading Dismissals

Wicket-keeper	Dismissals	Mtchs
Moin Khan (Pakistan)	236	168
I.A.Healy (Australia)	234	168
P.J.L.Dujon (W Indies)	202	166
D.J.Richardson (Sth Afri	ca) 165	122
R.Kaluwitharana (Sri Lan	ka) 154	135
N.R.Mongia (India)	154	140
A.C.Gilchrist (Australia)	143	90
A.Flower (Zimbabwe)	125	133
R.W.Marsh (Australia)	124	92
Rashid Latif (Pakistan)	122	101

Leading Stumpings

		_
Wicket-keeper	Stmps	Mtchs
Moin Khan (Pakistan)	61	168
R.Kaluwitharana (Sri Lanka	a) 59	135
N.R.Mongia (India)	44	140
I.A.Healy (Australia)	39	168
Rashid Latif (Pakistan)	28	101
A.Flower (Zimbabwe)	28	133
K.S.More (India)	27	94
Salim Yousuf (Pakistan)	22	85
A.C.Parore (New Zealand	1) 21	108
P.J.L.Duion (W Indies)	21	166